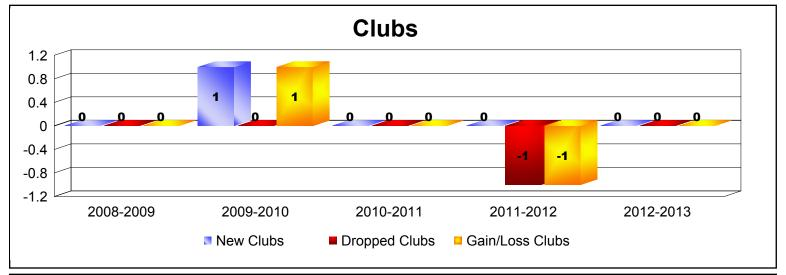
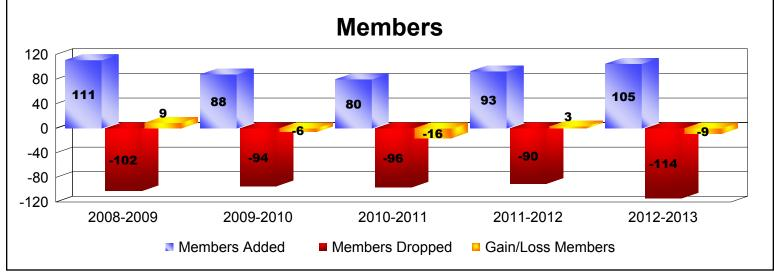
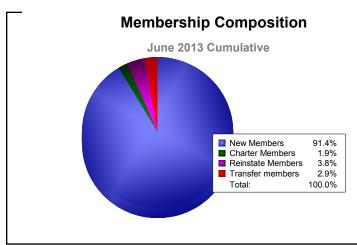
District 38 L

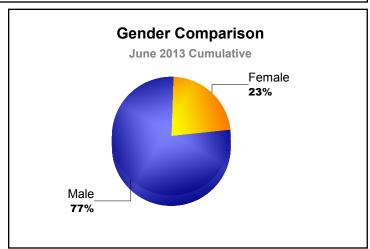
As of June 2013 Cumulative

Year	New Clubs	Dropped Clubs	Gain/ Loss Clubs	New Members	Charter Members	Reinstate Members	Transfer Members	Total Member Added	Total Members Dropped	Gain/ Loss Members
2008-2009	0	0	0	106	0	3	2	111	-102	9
2009-2010	1	0	1	56	25	2	5	88	-94	-6
2010-2011	0	0	0	70	5	1	4	80	-96	-16
2011-2012	0	-1	-1	86	0	5	2	93	-90	3
2012-2013	0	0	0	96	2	4	3	105	-114	-9
Average	0	0	0	83	6	3	3	95	-99	-4









MBR0065 Page 1 of 1 9/12/2013 11:20:33AM